

REGIONAL DISTRICT OF BULKLEY-NECHAKO COMMITTEE OF THE WHOLE AGENDA

Thursday, January 12, 2017

PAGE NO.		ACTION
	CALL TO ORDER	
	SUPPLEMENTARY AGENDA	Receive
	AGENDA - January 12, 2017	Approve
	MINUTES	
3-10	Committee of the Whole Meeting Minutes – November 3, 2017	Receive
	REPORTS	
11-34	Laura O'Meara, Senior Financial Assistant - 2017 Draft Budget	Direction
35-47	Corrine Swenson, Manager of Regional Economic Development Connecting Consumers and Producers Project Report	Receive
	PRESENTATION	
	Corrine Swenson, Manager of Regional Economic Development – Visit Bulkley Nechako Video Vignettes	Receive
	CORRESPONDENCE (All grey highlighted items may be received as a block)	
48-50	Germansen Landing – Request for Letter of Support for Post Office	Direction (Letter of Support)
51	Minister of Natural Resources – Response to Request for Funding to Undergo Regional Trials and Assessment of Crops and Agricultural Lands	Receive
52-53	Federation of Canadian Municipalities - CRTC Decision on Broadband Internet	Receive
54	Trans Canada Yellowhead Highway #16 & BC Yellowhead #5 Advocacy Update	Receive

Committee of the Whole Agenda January 12, 2017 Page 2 of 2

PAGE NO.	REGIONAL TRANSIT SERVICE CORRESPONDENCE	ACTION
55	Village of Granisle – Resolution re: Support for Adoption of "Regional District of Bulkley-Nechako Regional Public Transit and Para-Transit (Highway 16) Service Establishment Bylaw No. 1790, 2016	Receive
56	City of Prince George – Support for Contribution Toward Highway 16 Transit Service	Receive
57	Town of Smithers – Smithers Support for Highway 16 Inter-Community Transit Plan	Receive
58	Village of Burne Lake – Northern BC Transit Initiative Funding Approval	Receive
59	Regional District of Fraser-Fort George - RDFFG Grant in Aid for Regional Transit	Receive
60-61	BC Transit - Smithers-Moricetown Transit Service Update INVITATION	Receive
62-64	The Unsung Heroes of Northern BC – February 4, 2017 - Prince George, B.C.	/ Receive
	SUPPLEMENTARY AGENDA	
	NEW BUSINESS	
	ADJOURNMENT	

REGIONAL DISTRICT OF BULKLEY-NECHAKO

COMMITTEE OF THE WHOLE MEETING

Thursday, November 3, 2016

PRESENT:

Chairperson

Bill Miller

Directors

Taylor Bachrach Shane Brienen Mark Fisher Tom Greenaway John Illes

Dwayne Lindstrom Thomas Liversidge Rob MacDougall Rob Newell Mark Parker Jerry Petersen Darcy Repen Gerry Thiessen

Director Absent Eileen Benedict, Electoral Area "E" (Francois/Ootsa Lake Rural)

Alternate Director Tom Shelford, Electoral Area "E" (Francois/Ootsa Lake Rural)

Director

Staff

Melany de Weerdt, Chief Administrative Officer

Cheryl Anderson, Manager of Administrative Services Janine Dougall, Director of Environmental Services

Roxanne Shepherd, Chief Financial Officer

Corrine Swenson, Manager of Regional Economic Development

Wendy Wainwright, Executive Assistant

Others Larry Hewitt, Smithers – left at 11:07 a.m.

Martin Littlejohn, Executive Director, Western Canada Mountain Bike Tourism Association – via Teleconference 11:05 a.m. to

11:14 a.m.

Josette Wier, Smithers - left at 11:07 a.m.

Media

Flavio Nienow, LD News - arrived at 10:50 a.m.

CALL TO ORDER

Chair Miller called the meeting to order at 10:39 a.m.

AGENDA &

SUPPLEMENTARY AGENDA

Moved by Director Bachrach Seconded by Director Repen

C.W.2016-9-1

"That the Agenda of the Regional District of Bulkley-Nechako Committee of the Whole meeting of November 3, 2016 be approved; and further, that the Supplementary Agenda be

received."

(All/Directors/Majority)

CARRIED UNANIMOUSLY



MINUTES

Committee of the Whole Minutes - September 8, 2016

Moved by Director Petersen Seconded by Director Parker

C.W.2016-9-2

"That the Committee of the Whole meeting minutes of

September 8, 2016 be received."

(All/Directors/Majority)

CARRIED UNANIMOUSLY

DELEGATIONS

Josette Wier - RE: Genetically Modified Organism's (GMO's)

Chair Miller welcomed Josette Wier.

Ms. Wier has been addressing the issue of Genetically Modified Organism's (GMO's) in the Smithers area for the past three years and spoke to the following:

- Presented a petition with 511 signatures from residents in the Bulkley Valley against the use of GMO's in the valley:
 - People spoken with were unaware of the use of GMO usage;
- The Ministry of Agriculture had conducted three GMO trial studies in the Bulkley Valley;
 - o requested information through a Freedom of Information and Privacy request;
- Resolution passed by the Regional District of Bulkley-Nechako Board of Directors in April, 2013 in regard to GMO's.
- Recently presented to the Town of Smithers in regard to her issue;
- An overview of her experience in regard to a resident that purchased property neighbouring Ms. Wier's and planted GMO canola;
- Farming Industry Review Board and her request to have a four metre buffer and a one hour notice prior to the spraying of the canola crops with pesticides;
- Ms. Wier's personal condition that makes her susceptible to chemicals;
- She is a farmer as well and only wants responsible farming;
- Studies of pesticides (herbicide/insecticide/fungicide) has shown that overspray has been found up to 500 metres away from the area being sprayed;
- Growing GMO crops require the spraying of pesticides and has also created chemical resistant crops;
- She has attempted to investigate the exact chemicals being utilized but has not been provided the information;
- Two regulating bodies for pesticides but monitoring is very limited:
 - Provincial legislation investigates the proper storage of pesticides and reacts to complaints to wrongful use in ditches and riparian areas;
 - Health Canada Pesticides and Pest Management Pest Monitoring Regulator Agency;
- pesticide health risks to humans;
- How to coexist:
 - An organic farm next to a farm using GMO's must have a minimum eight metre cultivated land buffer between the properties in order for the organic property to maintain organic status;
 - Only coexist with proper rules and guidelines;
 - The ability to communicate and discuss issues;
- The impact to beekeepers in the region due to the use of GMO's;
- Encourage the RDBN to implement rules and guidelines;
- 18 jurisdictions in the province that have resolutions against GMO's, most recently the City of Victoria.

DELEGATIONS (CONT'D)

Josette Wier - RE: Genetically Modified Organism's (GMO's) (Cont'd)

Ms. Wier made three requests of the Regional Board:

- 1. Reaffirm the April, 2013 Regional Board resolution regarding GMO's;
- 2. Allow concerned citizens to attend the RDBN hosted Agriculture Forum to discuss GMO's;
- 3. Invite the RDBN to initiate meetings with the farming community and agencies addressing GMO's.

Director Parker brought forward the eight metre cultivated land buffer between farms in order for an organic farm to maintain its organic status and the potential ability to split the eight metres between the two farms. Ms. Wier indicated that could be a possibility but both farmers needs to be receptive.

Director Fisher stated his willingness to participate in discussion regarding GMO's in the farming industry in the Bulkley Valley and co-existing but spoke to the need for patience in the process moving forward. He noted the need to have discussions with all stakeholders to address the issue.

Chair Miller mentioned that the RDBN does not have the legislative authority to ban Genetically Modified Organisms but can potentially have discussions with agencies that do have legislative oversight of GMO usage.

The Bulkley Valley Dairyman's Association has submitted a letter titled "Genetically Modified Organisms" as well to the RDBN that is on the November 3, 2016 Committee of the Whole Supplementary Agenda. Director Fisher noted that there may be an opportunity to meet in the future to discuss the issue and he felt that it may have a greater impact in the Bulkley Valley area rather than the Nechako area of the RDBN.

Chair Miller thanked Ms. Wier for attending the meeting.

DELEGATION (CONT'D)

WESTERN CANADA MOUNTAIN BIKE TOURISM ASSOCIATION – Martin Littlejohn, Executive Director RE: Update – Mountain Biking Trail Maps, Northern BC Brand and Logo –via Teleconference – 11:05 a.m.-11:14 a.m.

Chair Miller welcomed Martin Littlejohn, Executive Director, Western Canada Mountain Bike Tourism Association via teleconference.

Mr. Littlejohn provided an update in regard to the Western Canada Mountain Bike Tourism Association's Mountain Biking Trail Maps and Northern BC Brand and Logo application to Northern Development Initiative Trust (NDIT). He mentioned that there are currently four communities involved in the Destination BC Co-op Marketing program: Prince George, Burns Lake, Smithers and Terrace. The trail maps, Northern BC brand and logo were originally outlined in the Northern BC Mountain Bike Recreation Tourism Strategy in 2014/2015. There was a need identified to create a brand to represent the region that would also allow other communities once ready to join would be supported in the branding. The communities have made funding contributions with matching funds being provided by Destination BC. The funding request to NDIT is for additional financial resources to include additional branding components to promote mountain biking.

The goal is to have the maps completed by January, 2017 to utilize at the outdoor travel tradeshows to promote mountain biking. They will also be utilized by Travel Information Centres and the Mountain Bike Clubs to showcase opportunities in northern B.C.



DELEGATION (CONT'D)

WESTERN CANADA MOUNTAIN BIKE TOURISM ASSOCIATION - Martin Littlejohn, Executive Director RE: Update - Mountain Biking Trail Maps, Northern BC Brand and Logo -via Teleconference - 11:05 a.m.-

Discussion took place regarding methodologies to determine if the marketing is working and assisting to increase mountain biking awareness and tourism in Northern BC. Mr. Littlejohn mentioned that communities have recognized an increase in mountain bike tourism in that trail counters available have shown an increase and campsites are full with riders. Mr. Littlejohn mentioned that a survey has been recently conducted with partner communities in the province in regard to what methodologies and key performance indicators being utilized to provide an overall picture for the province.

Chair Miller thanked Mr. Littlejohn for attending the meeting via teleconference.

PRE-BUDGET PLANNING SESSION

Chair Bill Miller, Electoral Area "B" (Burns Lake Rural)

Chair Miller mentioned that this pre-budget planning session is the first step towards developing the 2017 budget. It also allows for the review of works/projects completed in 2016 and the projected works/projects needing to be completed in 2017.

Melany de Weerdt, Chief Administrative Officer

Ms. de Weerdt commented that she has reviewed the budget process completed in past years and is receptive to suggestions by the Regional Board to any changes they may wish to implement.

Regional Board Recommendations and Priorities

Environmental Services

- Salvaging metal and wood at RDBN Solid Waste Management Facilities;
- Municipal Insurance Association of BC (MIA) for Risk Management grant funding regarding metal and wood salvaging at RDBN Solid Waste Management Facilitates;
- Make salvaging safe and functional as soon as possible and not just a part of the Solid Waste Management Plan review in 2017-2018;
- Fort St. James C-Can for end of life electronics;

Janine Dougall, Director of Environmental Services

 Salvaging and reuse will be explored in detail in the Solid Waste Management Plan review in 2017.

Bylaw Enforcement Function

- Be progressive in regard to individuals requesting permits after the fact to create a culture of compliance;
- Review other jurisdictions to determine possible solutions.

Administration

- Review the RDBN Strategic Priorities in reviewing the budget for 2017;
 - Need to adjust the priorities to be more in line with the future:
 - E.g. focus on Agriculture, salvaging solutions etc.
 - Opportunity to assess energy efficiencies: eg. Bulkley Valley Pool;
 - o Review the RDBN Strategic Priority legacy proposal;
 - Northwest Resource Benefits Alliance moving forward and remain on the RDBN Strategic Priorities;

PRE-BUDGET PLANNING SESSION (CONT'D)

Economic Development/Administration

Promotion items - support local businesses utilizing a "buy local policy".

Economic Development

- Complete study on Rural Connectivity in the Region and ensure the implementation of rural connectivity:
 - Possible to work collaboratively with other Regional Districts to ensure connectivity throughout the northwest;

Budget Presentations

- Significant changes in the budget to be highlighted;
- Present on PowerPoint to have an interactive responsive budget schedule to show case the implications of adjustments and changes;

Building Inspection Function

Closer oversite of contractors building in the region;

REPORT

Canada-British Columbia -Application

Moved by Director Parker Clean Water Wastewater Fund Seconded by Director Bachrach

C.W.2016-9-3

"That the Committee of the Whole receive the Director of Environmental Services and the Manager of Regional Economic Development's October 24, 2016 memo titled "Canada-British Columbia Clean Water and Wastewater Fund - Application,"

(All/Directors/Majority)

CARRIED UNANIMOUSLY

Discussion took place in regard to the inability to utilize Federal

Gas Tax funding.

CORRESPONDENCE

Mark Fisher, Director - Zero Waste Advocacy to the <u>Province</u>

Moved by Director Fisher Seconded by Director Repen

C.W.2016-9-4

"That the Committee of the Whole recommend that the Regional District of Bulkley-Nechako Board of Directors become a member of the National Zero Waste Council (\$0 membership fee) and Zero Waste Canada; and further approve the

membership fee for Zero Waste Canada in the amount of \$125."

(All/Directors/Majority)

CARRIED UNANIMOUSLY

Truth and Reconciliation Commission of Canada: Calls to Action

Moved by Director MacDougall Seconded by Director Newell

C.W.2016-9-5

"That the Committee of the Whole receive the correspondence titled "Truth and Reconciliation Commission of Canada: Calls to

Action."

(All/Directors/Majority)

CARRIED UNANIMOUSLY

CORRESPONDENCE (CONT'D)

Moved by Director Bachrach Seconded by Director Illes

C.W.2016-9-6

"That the Committee of the Whole recommend that the Regional District of Bulkley-Nechako Board of Directors direct staff to explore opportunities to move forward in regard to the Truth and Reconciliation Commission of Canada: Calls to Action recommendations for the RDBN 2017 Budget year."

(All/Directors/Majority)

CARRIED UNANIMOUSLY

INVITATION

Local Government Leadership Academy - 2016 Chief Elected Officials Forum -December 6-7, 2016 -Metro Vancouver

Moved by Director Bacharach Seconded by Director Illes

C.W.2016-9-7

"That the Committee of the Whole recommend that the Regional District of Bulkley-Nechako Board of Directors authorize Chair/Director Miller's attendance at the Local Government Leadership Academy re: 2016 Chief Elected Officials Forum -December 6-7, 2016, Metro Vancouver."

(All/Directors/Majority)

CARRIED UNANIMOUSLY

Discussion took place in regard to encouraging the Local Government Leadership Academy to host the Chief Elected Officials Forum in Northern B.C.

The University of Northern

Moved by Director Greenaway B.C. and Dr. Kathy Lewis, Chair, Seconded by Director Lindstrom

Ecosystem Science &

Management Program - Doug Little

Memorial Dinner and Lecture

- November 24, 2016

- Prince George Campus

C.W.2016-9-8

"That the Committee of the Whole receive the invitation from the University of Northern British Columbia and Dr. Kathy Lewis, Chair, Ecosystem Science & Management Program - Doug Little Memorial Dinner and Lecture - November 24, 2016 - Prince

George Campus."

(All/Directors/Majority)

CARRIED UNANIMOUSLY

SUPPLEMENTARY AGENDA

DISCUSSION ITEM

National Zero Waste Council

National Zero Waste Council

Moved by Director Illes

Seconded by Director Bachrach

C.W.2016-9-9

"That the Committee of the Whole receive the correspondence

from the National Zero Waste Council."

(All/Directors/Majority)

CARRIED UNANIMOUSLY

CORRESPONDENCE

Northern Health - Influenza Season and Flu Clinics Media Teleconference -November 7. 2016

Moved by Director MacDougall Seconded by Director Petersen

C.W.2016-9-10

"That the Committee of the Whole receive the correspondence from Northern Health re: Influenza Season and Flu Clinics

Media Teleconference - November 7, 2016."

(All/Directors/Majority)

CARRIED UNANIMOUSLY

Bulkley Valley Dairymen's Association - Genetically Modified Organisms

Moved by Director Parker Seconded by Director Thiessen

C.W.2016-9-11

"That the Committee of the Whole receive the correspondence from the Bulkley Valley Dairymen's Association in regard to

Genetically Modified Organisms."

(All/Directors/Majority)

CARRIED UNANIMOUSLY

Discussion took place regarding the resolution passed by the Regional District of Bulkley-Nechako Board of Directors in April. 2013 in regard to Genetically Modified Organisms. Staff will

forward the resolution to the Regional Board.

NEW BUSINESS

Omineca Beetle Action Coalition (OBAC)

Director Newell brought forward the issue of OBAC no longer receiving provincial funding after March, 2017. Chair Miller mentioned that OBAC will be forwarding a funding request in the future to the RDBN for consideration. Other funding options are being considered and reviewed.

Passing of William (Bill) Serle - Past RDBN Director

Director Parker mentioned that Bill Serle, Director, Electoral Area "D" (Fraser Lake Rural) from 1978 to 1979 passed away at the

age of 90.



NEW BUSINESS (CONT'D)

Agriculture Forum - Update Director Parker provided an update in regard to the RDBN

hosted Agriculture Forum scheduled for November 9, 2016 in Burns Lake. He mentioned that response to the forum has been positive and there are various stakeholders attending along with representatives of the Agricultural Land Commission, Ministry of Agriculture and BC Agriculture Council. Director Parker thanked Director Fisher and staff for their assistance in regard to the

planning of the forum.

ADJOURNMENT Moved by Director Bachrach

Seconded by Director Illes

C.W.2016-9-12 "That the meeting be adjourned at 12:04 p.m."

(All/Directors/Majority) CARRIED UNANIMOUSLY

Bill Miller, Chair Wendy Wainwright, Executive Assistant



Regional District of Bulkley-Nechako Memo – Committee of the Whole Agenda January 12, 2017

To:

Chair Miller and the Committee of the Whole

From:

Laura O'Meara, Senior Financial Assistant

Date: Re:

January 4, 2017 2017 Draft Budget

The first draft of the 2017 budget for regional services is complete. As usual, the budgets for local services will be prepared after discussion with the Directors that participate in each local service.

Underlying Basis

The first draft of the 2017 budget is based on the proposed projects and work plans that were reviewed with the Board during the Pre-Budget discussions that took place during the November 9th Committee of the Whole meeting.

Major Components of Taxation in 2017

Schedule 1 is a graphic representation of the major components of taxation. It shows the percentage of our tax requisition that is taken up by each service in 2017. There is a separate chart for Region-wide Services and for Regional Rural Services. From this, it is easy to see how large an impact each service has relative to the other services.

Tax Rate Trend

Schedule 2 includes bar graphs showing our tax rates from 2013 to 2017 and the projected tax rate for 2017. The trend is measured separately for rural and municipal taxpayers because the number of regional services affecting rural taxpayers is greater than those affecting municipal taxpayers.

Projected Tax Rates for 2017

Schedule 3 summarizes projected 2017 taxation and projected residential tax rates for each region-wide and regional rural service, compared with 2016. The schedule shows a decrease for Region-wide Services of 1% and an increase of 1.4% for Regional Rural Services.

2017 Initiatives

Schedule 4 is a listing of proposed initiatives included in the 2017 budget, costing \$1,165,819 in total.



Surplus from Prior Years

Schedule 5 is a comparison of the surplus from prior years for each Region-wide service and each Regional Rural service.

Comments on Specific Services

a) General Government

Taken as a whole, taxation for General Government, Rural Planning and Development Services combined is about \$233,000 less than last year. A \$165,000 decrease in salaries and \$120,000 increase in the surplus in general government brings the largest portion of the tax decrease. Planning taxation is decreased by \$6,692 and Building Inspection has a small increase of \$1215.

b) Environmental Services

A \$36,000 tax increase is budgeted for Environmental Services. The major components of the overall increase are a \$25,000 reduction in scrap metal revenue due to metal price declines, a \$21,000 increase in construction and demolition waste revenue, \$30,000 decrease in administration contingency, \$30,000 increase in the Solid Waste Management Plan update, \$19,000 reduction in landfill closure costs and \$14,000 increase in recycling expenditures. These items are partially offset by an increase in the surplus from the prior year. Details are provided in Schedule 14.

c) 9-1-1 Service

Taxation is projected to increase by \$135,000 due to a \$107,000 decrease in the surplus from last year. Telus user fees are also expected to decline by \$28,000 as less land lines are being used.

Projected Tax Changes for each Service

Schedules 6 through 17 highlight the major items affecting the projected tax change in each region-wide service and each regional rural service. The reasons behind these projected changes will be reviewed during the meeting.

2017 Taxation by Property Class

Schedule 18 includes pie charts showing the percentage of taxation paid by each class of property for Region-wide services and Regional Rural services. Schedule 19 includes details for each service.

Property Assessments

Schedule 20 is a breakdown of property assessments by property class for each jurisdiction in the RDBN. In schedule 21, assessment data is converted to reflect



property class multipliers. Converted assessments is the basis on which Regional District property taxes are apportioned where there is more than one participant in a service. 2017 assessment data has not yet been released and will be available in early January. These schedules use the 2016 revised roll.

Detailed Service Budgets

If Directors would like copies of the detailed budgets for each service, these are available on request.

I would be pleased to answer any questions.

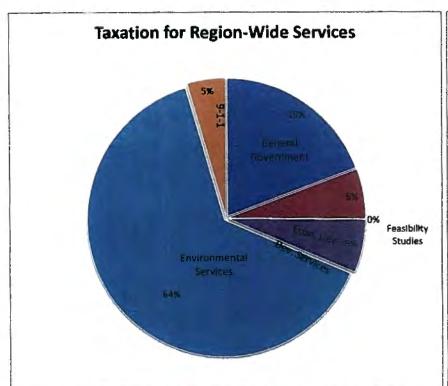
Recommendation:

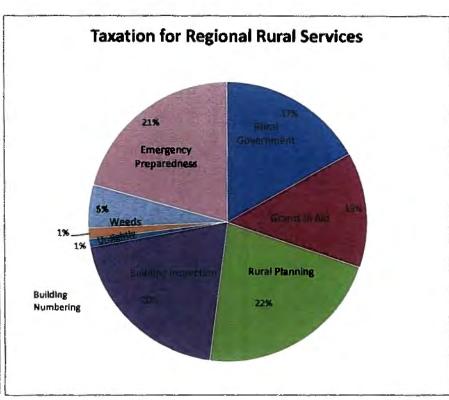
(all/directors/majority)

That the Board of Directors receive the Senior Financial Assistant's January 4, 2017 memo titled "2017 Draft Budget" and provide direction regarding any changes to the draft budget.

正

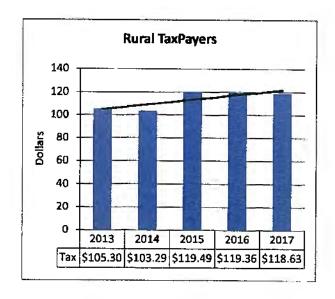
RDBN - 2017 Budget Major Components of Region-wide and Regional Rural Taxation

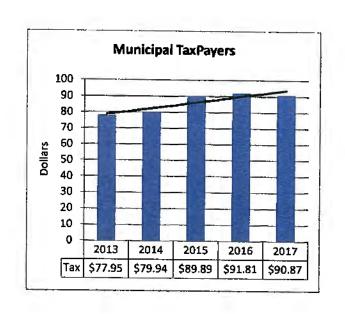




RDBN 2017 Budget - Tax on a \$100,000 Property

(excludes local services)





Includes:

General Government

Regional Economic Development

Feasibility Studies

Planning

Development Services Environmental Services

9-1-1 Service

Rural Government

Rural Grants in Aid

Building Inspection

Building Numbering

Unsightly Premises

Noxious Weed Control

Emergency Preparedness

General Government

Regional Economic Development

Feasibility Studies

Planning

Development Services Environmental Services

9-1-1 Service

RDBN - 2017 Budget Projected Tax Rates for Regional Services (excludes local services)

tegion-			Taxation		I 0				-			
tegion-					Converted Assessments		Rural Taxpayers			Municipai Taxpayers		
tegion-			20.00	ALCOHOLD STA	2016 Revised	2016 Revised			2017 vs			2017 va
	Service	2016 Tex	2017 Tax	2016 vs 2017	Roll	Roll	2016	2017	2016	2016	2016	2016
1201	Vide Services											
	General Govt - Legislative	281,931	264,022	2,091	551,179,049	551,179,049	5.12	5.15	0.04	5.12	5,15	0.04
1202	General Govt - Administration	593,980	376,664	(217,316)	551,179,049	551,179,049	10.78	6.83	(3.94)	10.78	6.83	(3.94
1203 (General Govt - Finance	327,857	279,432	(48,425)	551,179,049	551,179,049	5.95	5.07	(0.88)	5.95	5.07	(0.88
		1,203,768	940,118	(263,650)	551,179,049	551,179,049	21.84	17.06	(4.78)	21.84	17.06	(4.78
1301 I	easibility Studies	_			551,179,049	551,179,049						
2500 I	Regional Economic Development	274,274	282,312	8,038	551,179,049	551,179,049	4.98	5 12	0.15	4 98	5.12	- 0.15
4301 I	Development Serv	265,293	302,328	37,035	551,179,049	551,179,049	4.81	5.49	0.13	4.81	5.12	0.15
5000 1	Environmental Serv.	3,079,681	3,115,693	36,012	551,179,049	551,179,049	55,87	56 53	0 65	55 87	56 53	0.65
7501 9	9-1-1 Service	84,932	220,047	135,115	551,179,049	551,179,049	1.54	3.99	2.45	1.54	3.99	2.45
Total F	legion-Wide Services	4,907,948	4,860,499	(47,449)	551,179,049	551,179,049	89.04	88.18	(0.86)	89.04	88.18	(0.88
egiona	l Rural Services								97			
	Rurel Govt - Legislative	84,955	81,776	(3,179)	275,372,034	275,372,034	3,09	2.97	(0 12)			
	Rural Govt - Administration	56,359	61,624	5,265	275,372,034	275,372,034	2.05	2.24	0.19			
	,	141,314	143,400	2,086	275,372,034	275,372,034	5.13	5 21	0.19			
1103 F	Rural Grant in Aid	102,519	112,519	10,000	275,372,034	275,372,034	2.70	4.00	0.00			
	Rural Planning	192,153	185,481	(6,692)	551,179,049	551,179,049	3.72	4.09	0.36			32 11
	Building Inspection	168,887	170,102	1,215	165,105,643	165,105,643	4.18	4.03	(0.15)	2.77	2.69	(0.08)
	Building Numbering	6,716	7,790	1,074	275,372,034	275,372,034	10.23 0.24	10.30 0,28	0.07 0.04			
	Jnsightly Premises	29,505	10,697	(18,808)	255,031,890	255,031,890	1.16	0.28	- 9, 14	1		
	Weed Control	30,812	41,938	11,126	275,372,034	275,372,034	1.12	1.52	(0.74) 0.40	100		
7601 E	Emergency Preparedness	120,599	118,821	(1,779)	275,372,034	275,372,034	4.38	4.31	(0.08)	n I		
7602 E	mergency Response	4,085	7,646	3,581	275,372,034	275,372,034	0.15	0.28	0.13			
	Rural Fire Dept Traing & Eval & Compliance	39,259	49,215	9,956	275,372,034	275,372,034	1.43	1.79	0.36			
		163,943	175,682	11,739								
	Total Regional Rural Services	835,849	847,589	11,740		-	30,31	30.44	0.13	Æ.		
	Total Combined Services	5,743,797	5,708,088	(35,709)			119.36	118.63	(0.73)	91.81	90.87	(0.94)
									-		h 6	
	Percentage Change - Region-wide Se Percentage Change - Regional Rural			-1.0% 1.4%		Tax Rate	1 19	1 19	(0 01)	0 92	0 91	(0 01)

-0.6%

Percentage Change - Total



RDBN - 2017 Budget Initiatives for 2017

Administration & Finance	
Forestry Strategy	10,000
Northwest Resource Benefit Alliance	50,000
Education Strategy	5,000
Transportation Strategy	5,000
Agricultural Strategy	10,000
Asset Management Software	30,000
New Server Installation	8,900
	118,900
Regional Economic Development	
Business Forum (Funded 67% by sponsorship & registration)	32,220
Tourism Research (Profiles/Values of Tourism) - Funded 78% with grants	21,274
Investment Readiness Action Plan (funded 56% with grants)	40,000
Regional Skills Gap Analysis Implementation (Funded 99% with grants)	122,000
Completion of Professional Photography Purchase (Funded 98% with grants)	19,175
	234,669
Planning	
Plotter Purchase (Funding from Capital Reserve)	34,000
Property Database (funded from contingency built up in previous years)	50,000
	84,000
Environmental Services	
Increase contingency for carbon emission reduction initiatives	13,250
Update the Solid Waste Management Plan (\$100,000 over 2 years)	80,000
Final Closure at Fraser Lake Landfill (Topsoil and seed funded by capital reserve)	15,000
Post Closure activites at Former 5mithers/Telkwa Landfill (Funded by capital reserve)	50,000
Environmental Services Vehicle Purchase (funded by capital reserve)	45,000
Dump Truck for Clearview Landfill	80,000
Knockholt Phase Development (funded by capital reserve)	350,000
Knockholt Scale Upgrade (funded by capital reserve)	20,000
Knockholt Wood Waste/Metal/ODS Area Upgrades	25,000
Clearview Landfill Scale Upgrade (funded by capital reserve)	25,000
Area "D" Transfer Station Recycling Area Upgrades	15,000
Well Remediation at Vanderhoof Transfer Station (funded by capital reserve)	10,000
	728,250
	_
	1,165,819



Surplus Comparison

		Surplus from Prior Year			
Dept	Service	2016	2017	2016 vs 201	
Region-Wid	e Services				
1201	General Govt - Legislative	55,347	58,498	3,151	
1202	General Govt - Administration	131,075	224,955	93,880	
1203	General Govt - Finance	46,734	69,593	22,859	
		233,156	353,046	119,890	
1301	Feasibility Studies	8,217	2,557	(5,660	
2500	Regional Economic Development	97,747	124,651	26,904	
4301	Development Serv	79,845	56,208	(23,637	
5000	Environmental Serv.	1,105,451	1,146,601	41,150	
7501	9-1-1 Service	114,829	8,461	(106,368)	
Total Region	on-Wide Services	1,639,245	1,691,524	52,279	
Regional Ru	ral Services				
1101	Rural Govt - Legislative	51,511	51,937	426	
1102	Rural Govt - Administration	9,311	3,681	(5,630)	
		60,822	55,618	(5,204)	
1103	Rural Grant in Aid	213,347	210,236	(3,112)	
4101	Rural Planning	62,818	44,334	(18,484)	
4201	Building Inspection	4,517	9,432	4,915	
4401	Building Numbering	1,973	2,188	215	
4501	Unsightly Premises	14,548	10,424	(4,124)	
5901	Weed Control	18,697	7,761	(10,936)	
7601	Emergency Preparedness	49,116	28,383	(20,733)	
7602	Emergency Response	-	•	4340	
7603	Rural Fire Dept Traing & Eval & Compliance		5,074	5,074	
		49,116	33,457	(15,659)	
Total Regio	nal Rural Services	425,838	373,450	(52,389)	
		2,065,083	2,064,973	(109)	



Regional District of Bulkley-Nechako Details of Projected Tax Changes Rural Government

(\$000s)
141
143
2

	(\$000's)				
Item	2016 Budget	2017 Budget	Increase (Decrease)		
Revenue					
Grant in lieu of Alcan taxes	31	32	(1)		
Surplus from Prior Year	61	56	5		
Expenditures			4		
Directors remuneration	83	81	(2)		
Directors travel	61	59	(2)		
Liability Insurance	11	11	- `-'		
Other			2		
			(2)		
			2		



Regional District of Bulkley-Nechako Details of Projected Tax Changes General Government

	•	(\$000s)
2016 Taxation		1,204
2017 Taxation		940
Increase (Decrease)		(264)

		(\$000's)	
•	2016	2017	Increase
Îtem	Budget	Budget	(Decrease)
Revenue			
Surplus from Prior Year	233	353	(120)
Investment income	12	12	-
Other Grant Revenue	_	5	(5)
Transfer from Capital Reserve (Includes new phone system)	27		27
Transfer from Vehicle Reserve	-	_	_
Grant in lieu of Alcan taxes	134	139	(5)
Administration Recovery - SNRHD	15	15	- '-'
East Co.		_	(103)
Expenditures			
Directors remuneration	268	274	6
Directors Travel	86	87	1
Salaries & Benefits	983	818	(165)
Staff Education	18	24	6
Staff Travel	8	10	2
Consulting Fees	5	20	15
Allocated Building Occupancy Costs	43	49	6
Communications (Includes new phone system)	23	24	1
Sponsorship	3	_	(3)
Liability Insurance	11	11	- (-,
Supplies	17	16	(1)
Special Projects	159	164	`s´
Capital Expenditures	57	21	(36)
nterest Expense	8	8	-
Other			2
			(161)
			(264)





Regional District of Bulkley-Nechako Details of Projected Tax Changes Feasibility Studies

			(\$000s)
2016 Taxation			_
2017 Taxation			
Increase (Decrease)			
	2012	2013	Increase
Item	Budget	Budget	(Decrease)
Feasibility Studies			
• • • • • • • • • • • • • • • • • • • •			
			2



Regional District of Bulkley-Nechako Details of Projected Tax Changes Regional Economic Development

(\$000s)
274
282
8

		(\$000's)	
	2016	2017	Increase
ltem	Budget	Budget	(Decrease)
Revenue			
Surplus from Prior Year	98	125	(27
Grants in Lieu of Alcan Taxes	31	32	(1
Business Forum Registration		5	(5
Project Grants	247	194	53
Eunandituma			20
Expenditures Salaries & Benefits	239	259	20
Allocated Building Occupancy Costs	239	255	
Allocated building Occupancy costs	22	23	23
Projects			
- Tourism	108	74	(34)
 Bulkley Nechako Directory 	8	7	(1)
- Opportunities Website	6	5	(1)
- Agriculture Project	28	29	1
- Marketing Initiatives	6	8	2
- Business Forum	5	32	27
- Business Contest	4	11	7
- Economic Development Workshops	8	8	-
- Regional Skills Gap Analysis	142	122	(20)
- Action Plan	46	46	-
- Minerals North & Roundup	8	3	(5)
- Grant Search Engine	4	2	(2)
- Image Bank	34	24	(10)
			(36)
Other			1
Total Expenditures			(12)
			8

Regional District of Bulkley-Nechako Details of Projected Tax Changes Rural Planning

	(\$000s)
2016 Taxation	192
2017 Taxation	185_
Increase (Decrease)	(7)

	(\$000's)		
Item	2016 Budget	2017 Budget	Increase (Decrease)
Revenue			
Grants in lieu of Alcan taxes	26	27	(1)
Surplus from Prior Year	63	44	19
			18
<u>Expenditures</u>			
Salaries & Benefits	187	178	(9)
Staff Education	7	4	(3)
Hiring Expense	5	1	(4)
Building Occupancy Costs	17	17	- ` ′
Computer Systems	6	4	(2)
Capital Expenditures	-	-	- ` '
Other			(7)
		,	(25)
		,	(7)



Regional District of Bulkley-Nechako Details of Projected Tax Changes Building Inspection

(\$000s)
169
170
1

		(\$000's)	
	2016	2017	Increase
Item	Budget	Budget	(Decrease)
Revenue			
Surplus from Prior Year	5	9	(4)
Transfer from Vehicle Reserve	62	_	62
Building Permit Fees	60	55	5
Cost Sharing by Municipalities	103	109	(6)
			57
Expendituree			
Salaries & Benefits	225	237	12
Staff Education	8	6	(2)
Staff Travel	19	15	(4)
Computer Systems	4	3	(1)
Capital Expenditures - Vehicle	6 2	_	(62)
Other			1
			(56)
			1

Regional District of Bulkley-Nechako Details of Projected Tax Changes Development Services

	_ (\$000s)
2016 Taxation	265
2017 Taxation	302
Increase (Decrease)	37

	(\$000's)		
	2016	2017	Increase
<u>Item</u>	Budget	Budget	(Decrease)
Revenue			
Surplus from Prior Year	79	56	23
Grants in Lieu of Alcan Taxes	30	31	(1)
Expenditures		-	22
Salaries & Benefits	252	265	13
Hiring Expense	4	1	(3)
Allocated Building Occupancy Costs	24	26	2
Legal	3	5	2
Other			1
		-	15
		-	37



Regional District of Bulkley-Nechako Details of Projected Tax Changes Unsightly Premises Regulatory Control

	(a000\$)
2016 Taxation	30
2017 Taxation	11
Increase (Decrease)	(19)

	(\$000's)		
140	2016	2017	Increase
Item	Budget	Budget	(Decrease)
Revenue			
Grants in Lieu of Alcan Taxes	4	4	-
Surplus from Prior Year	15	10	5
Expenditures			5
Salaries & Benefits	29	10	(19)
Staff Travel	3	2	(1)
Hiring Expense	2	1	(1)
Building Occupancy Costs	3	1	1
Other			(4)
			(24)
		_	(19)



Regional District of Bulkley-Nechako Details of Projected Tax Changes Environmental Services

	(\$000s)
2016 Taxation	3,080
2017 Taxation	3,116
Increase (Decrease)	36

		(\$000's)	
·	2016	2017	Increase
Item	Budget	Budget	(Decrease)
Revenue			
Surplus from Prior Year	1,105	1,147	(42)
Transfer from Vehicle Reserve	1,100	45	(45)
Transfer from Landfill Closure Reserve	420	400	20
Transfer from Capital Reserve	125	109	16
Grants in lieu of Alcan Taxes	341	355	(14)
Paint & Solvent Recovery	10	7	3
Ozone Fees	12	18	(6)
Metal Recycling Revenues	25		25
Construction & Demolition Waste	219	240	(21)
Bobcat Trade In Revenue	20	-	20
	20		(44)
Administration Expenditures			
Salaries & Benefits	496	510	14
Vehicle Insurance	4	6	2
Contingency	50	20	(30)
Update of SWMP	50	80	30
Carbon Emission Reduction Initiatives	53	66	13
Allocated Building Occupancy Costs	36	37	1
Other		0,	2
		•	32
Operations			
- Landfills	657	655	(2)
- Transfer Statiions	1,630	1,660	30
- Operating Contingencies	28	23	(5)
- Landfill Closure Costs	138	119	(19)
- Recycling Expenditures	922	936	14
- Capital Expenditures	540	570	30
 Contributions to Reserves 	159	160	1
- Other			(1)
			48
Total Expenditures		-	80
			36
			30



Regional District of Bulkley-Nechako Details of Projected Tax Changes Weed Control

	(\$000s)
2016 Taxation	31
2017 Taxation	42
Increase (Decrease)	11

ltem	(\$000's)			
	2016 Budget	2017 Budget	increase (Decrease)	
Revenue				
Surplus from Prior Year	19	8	11	
Grant in Lieu of Alcan Taxes	7	7	_	
			11	
Expenditures				
Salaries & Benefits	10	10	-	
Other			_	
			-	
			11	



Regional District of Bulkley-Nechako Details of Projected Tax Changes 9-1-1 Service

	(\$000s)
2016 Taxation	85
2017 Taxation	220
Increase (Decrease)	135

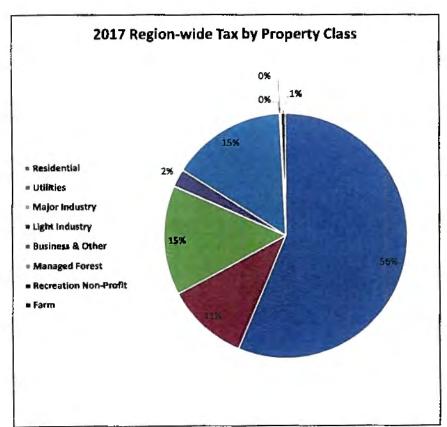
		(\$000's)	
	2016	2017	Increase
Item	Budget	Budget	(Decrease)
Revenue			
Surplus from Prior Year	115	8	107
Grants in Lieu of Alcan Taxes	8	8	-
User Fees - Telus Land Lines	138	110	28
			135
Expenditures		,	
Salaries & Benefits	41	37	(4)
Repairs & Maintenance	54	52	(2)
Kindergarten/Grade 1 Program	4	1	(3)
PSAP Costs	50	53	`3 [´]
FOCC Operating Costs	145	150	5
Other			1
		- 5	
			135

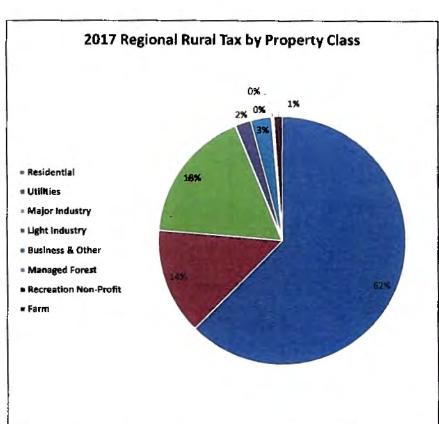
Regional District of Bulkley-Nechako Details of Projected Tax Changes Emergency Preparedness Planning

	(\$000s)
2016 Taxation	164
2017 Taxation	176_
Increase (Decrease)	 12

		(\$000's)	
	2016	2017	Increase
Item	Budget	Budget	(Decrease)
Revenue			
Surplus from Prior Year	55	33	22
Grants in Lieu of Alcan Taxes	37	38	(1)
Other Grant Revenue	150	_	150
Misc Revenue	_	-	-
		,	171
Expenditures		,	
Salaries & Benefits	184	173	(11)
Hiring Expense	4	1	(3)
Staff Education	11	13	2
Computer Systems	4	-	(4)
Consulting Fees - GIS Study	150	-	(150)
Supplies	5	5	·
Prior Year Deficit	-	4	4
Other			3
		•	(159)
			12

2017 Taxation by Property Class





3

Taxation for Regional Services By Property Class

			Class 1	Class 2	Class 4	F 1115	Glasss 6	Class 7	Class 8	Class 9
Dept	Service	2017 Tax	Residential	Utilities	Major	Light	Business & Other	Managed Forest	Recreation Non-Profit	Farm
Regio	n-Wide Services					100				
1201	General Govt - Legislative	264,022	160,187	30,768	40,912	6,752	43,288	22	517	1,577
1202	General Govt - Administration	376,664	212,436	40,802	54,257	8,955	57,408	30	686	2,092
1203	General Govt - Finance	279,432	157,598	30,269	40,251	6,643	42,589	22	509	1,552
		940,118	530,220	101,837	135,420	22,350	143,285	74	1,712	5,220
1301	Feasibility Studies		-				-			
2500	Regional Economic Development	282,312	159,222	30,581	40,666	6.711	43,028	22	514	1,568
4301	Development Serv	302,328	170,511	32,749	43,549	7,187	46,078	24	550	1,679
5000	Environmental Serv.	3,115,693	1,757,229	337,504	448.802	74,070	474,868	246	5,673	17,301
7501	9-1-1 Service	220,047	124,105	23.836	31,697	5,231	33,538	17	401	1,222
Tota	l Region-Wide Services	4,860,499	2,741,287	526,508	700,134	115,550	740,797	384	8,849	26,990
Regio	nal Rural Services						1			
1101	Rural Govt - Legislative	81,776	51,139	11,240	14,364	1,690	2,231	13	214	885
1102	Rural Govt - Administration	61,624	38,537	8,470	10,824	1,273	1,682	10	162	667
		143,400	89,676	19,710	25,188	2,963	3,913	23	376	1,552
1103	Rural Grant in Aid	112,519	70,364	15,466	19,763	2,325	3,070	18	295	1,218
4101	Rural Planning	185,461	115,978	25,491	32,575	3,832	5,061	29	486	2,007
4201	Building Inspection	170,102	108,374	23,380	29,878	3,515	4,642	27	446	1,841
4401	Building Numbering	7,790	4,872	1,071	1,368	161	213	1	20	84
4501	Unsightly Premises	10,697	6,689	1,470	1,879	221	292	2	28	116
5901	Weed Control	41,938	26,228	5,764	7,366	867	1,144	7	110	454
7601	Emergency Preparedness	118,821	74,305	16,332	20,870	2,455	3,242	19	311	1,286
7602	Emergency Response	7,646	4,781	1,051	1,343	158	209	1	20	83
7603	Rural Fire Dept Traing & Eval & Comp	49,215	30,777	6,765	8,644	1,017	1,343	8	129	533
	A STATE OF THE STA	175,682	109,863	24,147	30,858	3,630	4,794	28	460	1,901
Tota	Regional Rural Services	847,589	530,043	116,501	148,875	17,515	23,128	134	2,221	9,172
		5,708,088	3,271,330	643,009	849,009	133,065	763,925	518	11,071	36,161

w


Regional District of Bulkley-Nechako 2016 Completed Roll Total Assessments

1	Class 1	Cass 2	Class A	Glass 5	Class 6	MOTO DE	GAS R	NC 659 VC	
					Bushessa.	一个一个一个一个一个一个一个一个一个一个一个一个一个一个一个一个一个一个一个	Recreation	Market and Programming wells	10000000000000000000000000000000000000
Hamai	Residential	utilities .	Major Industry		Other		Non-Profit	Fefn.	Total
Houston	156,059,520	6,113,093	21,725,170	8,412,212	21,322,081	-	313,100	470,450	214,415,626
Smithers	510,861,300	12,408,851	12,673,344	6,117,668	86,306,081	-	856,900	-	629,224,144
Burns Lake	72,582,700	3,228,173	-	1,268,826	17,432,039	-	359,900	- 1	94,871,637
Fort St. James	100,603,700	32,012,250	14,810,903	682,387	13,526,994	- 1	181,100	-	161,797,333
Fraser lake	47,006,900	13,005,433	24,737,244	-	2,580,399	- 1	133,800	-	87,463,776
Granisle	12,680,900	470,523	-	189,006	380,559	-	- 6	- 1	13,720,987
Telkwa	120,146,800	1,576,372	- 1	86,469	2,585,936	-	- 3	6,660	124,402,237
Vanderhoof	366,620,630	7,681,832	31,545,506	8,447,123	43,271,182	-	993,600	331,640	458,891,513
	1,386,562,450	76,496,525	105,492,167	25,203,690	187,405,270		2,818,400	808,750	1,784,787,252
Percentage	77.7%	4.3%	5.9%	1.4%	10.5%	0.0%	0.2%	0.0%	100.0%
		<u> </u>							
Area "A"	635,398,470	27,759,284	-	1,353,214	5,273,647	-	1,018,700	7,158,180	677,961,495
Area "B"	150,268,400	28,969,707	3,408,119	10,894,260	1,810,129	-	445,500	853,090	196,649,204
Area "C"	194,687,110	18,183,239	140,460,358	2,434,652	4,424,563	-	1,198,800	1,002,660	362,391,381
Area "D"	168,103,300	21,262,658	4,331,532	572,567	2,013,062	18,000	1,177,100	3,466,570	200,944,788
Area "E"	138,162,370	1,223,583	15,288,562	1,021,673	2,054,278	-	1,220,700	4,166,330	163,137,496
Area "F"	358,399,990	22,475,198	-	1,024,910	1,077,965	99,090	418,600	11,635,250	395,331,022
Area "G"	77,028,930	12,600,301	962,139	2,046,236	1,756,074	13,590	1,737,500	1,315,350	97,460,120
	1,722,048,570	132,473,968	164,450,710	19,347,510	18,409,739	130,680	7,216,900	29,797,430	2,093,875,506
Percentage	82.2%	6.3%	7.9%	0.9%	0.9%	0.0%	0.3%	1.4%	100.0%
Total	3,108,611,020	208,970,493	269,942,878	44,551,200	205,815,009	130,680	10,035,300	30,606,180	3,878,662,758
Percentage	80.1%	5.4%	7.0%	1.1%	5.3%	0.0%	0.3%	0.8%	100.0%

Regional District of Bulkley-Nechako 2016 Completed Roll Converted Assessments

	Class 1	Class 2	Class 4	Člass 5	Classs 6	Class 7	Class 8	Class 9	
	Residential	Utilities	Major Industry	Light Industry	Business & Other	Managed Forest	Recreation Non-Profit	Farm	Total
Houston	15,605,952	1,746,598	6,389,756	2,474,180	8,702,890		31,310	47,045	34,997,731
Smithers	51,086,130	3,545,386	3,727,454	1,799,314	35,226,972		85,690		95,470,946
Burns Lake	7,258,270	922,335	12.	373,184	7,115,118		35,990		15,704,897
Fort St. James	10,060,370	9,146,357	4,356,148	200,702	5,521,222		16,110		29,300,909
Fraser lake	4,700,690	3,715,838	7,275,660		1,053,224		13,380		16,758,792
Granisle	1,268,090	134,435	1	55,590	155,330		1	k u	1,813,445
Telkwa	12,014,680	450,392		25,432	1,055,484			666	13,546,654
Vanderhoof	36,662,063	2,194,809	9,278,090	2,484,448	17,661,707		99,360	33,164	68,413,641
	138,656,245	21,856,150	31,027,108	7,412,850	76,491,947		281,840	80,875	275,807,015
Percentage	50.3%	7.9%	11.2%	2.7%	27.7%		0.1%	0.0%	100.0%
Area "A"	63,539,847	7,931,224		398,004	2,152,509	0	101,870	715,818	74,839,272
Area "B"	15,026,840	8,277,059	1,002,388	3,204,194	738,828		44,550	65,309	28,379,168
Area "C"	19,468,711	5,195,211	41,311,870	716,074	1,805,944		119,880	100,266	68,717,956
Area "D"	16,810,330	6,075,045	1,273,980	168,402	821,658	8,000	117,710	346,857	25,619,782
Area "E"	13,816,237	349,595	4,496,636	300,492	838,481		122,070	416,633	20,340,144
Area "F"	35,839,999	6,421,485		301,444	439,994	33,030	41,860	1,163,525	44,261,337
Area "G"	7,702,893	3,600,086	282,982	601,834	716,765	4,530	173,750	131,535	13,214,375
	172,204,857	37,849,705	48,367,856	5,690,444	7,514,179	43,560	721,690	2,979,743	275,372,034
Percentage	62.5%	13.7%	17.6%	2.1%	2.7%	0.0%	0.3%	1.1%	100.0%
Total	310,861,102	59,705,855	79,394,964	13,103,294	84,006,126	43,560	1,003,530	3,060,618	551,179,049
Percentage	56.4%	10.8%	14.4%	2.4%	15.2%	0.0%	0.2%	0.6%	100.0%

坐



Regional District of Bulkley-Nechako Committee of the Whole January 12, 2017

_		
	\sim	
	Ο.	

Chair Miller and the Board of Directors

From:

Corrine Swenson, Manager of Regional Economic Development

Date:

January 4, 2017

Regarding:

Connecting Consumers and Producers Project Report

Please find attached the 2016 Final Report for the Connecting Consumers and Producers Project.

I would be happy to answer any questions you may have.

CAwenon

Recommendation:	(All/Directors/Majority)
Receive.	



Connecting Consumers and Producers

2016 Final Report



Regional District of Bulkley-Nechako Regional Economic Development Department 37 3rd Ave, PO Box 820, Burns Lake, BC VOJ 1E0 250-692-3195

Table of Contents

Introdu	uction	3
Project	Logic Model	4
Connec	ting Consumers & Producers Agriculture Brochure	5
Connec	ting Consumers & Producers Community Events	6
Connec	ting Consumers & Producers Social Media	7
Results	of the Connecting Consumers & Producers Project	8
Attachi	nents	
A)	Financials	9
B)	Community Events	10
	Statistics	



<u>Introduction</u>

Agriculture continues to play an important role in the region's economy. Due to increased globalization of the agriculture industry and increased health regulations, the agriculture sector has been identified by the RDBN as an area of focus. The 2012 RDBN Agriculture Plan addressed the need to create a marketing campaign for locally produced food. Section 3.5.1 of the RDBN Agriculture Plan states:

"The RDBN should undertake a long-term low level marketing campaign to maintain public aworeness of the benefits of purchasing local food products. This may include the development of information posters and brochures, the purchase of local food products for events, and the inclusion of reminders notes in newsletters and other promotional materials"

The Connecting Consumers & Producers project was developed to address this direct action. This marketing project supports local agriculture by connecting consumers with producers in the eight municipalities and seven rural areas within the RDBN.

In the first year of the project (2014) three activities were completed; purchase of agriculture resources for libraries, sponsorship of community events, and development of an agriculture brochure. The second and third year of the project (2015, 2016) saw the completion of community event sponsorships and updates and reprinting of the agriculture brochure.



				OUTCOMES		
Project Inputs Human and physical resources	Project Activities The things you "do" with your inputs – the actions	Project Outputs Product or service stemming from a completed group of activities	Short-term Results emerging from the outputs that often represent a change in knowledge or skill	Medium-term Results emerging from immediate outcomes that usually represent a change in behavior or practice	Long-term Results emerging from the intermediate outcomes that the project is working towards	
		Agriculture				
	Beyond the Market Advisory Com	mittee				
	Participate on conference calls Provide \$5,000 sponsorship	Input on the Beyond the Market project				
	Connecting Consumers and Produce	rs Events	F 4- 1			
Regional Economic Oevelopment Action Plan (2014) Regional Economic Development Staff ROBN Agriculture Plan (2012) Funding Sources Agriculture resource and producer lists Beyond the Market Project Nechako Valley Food Network Smithers Farmers'	Create application process for community events Evaluate and approve applications Establish partnerships Assist partners with development of event Promote events Prepare and distribute event kits Connecting Consumers & Producers Community Events take place Receive and evaluate final report Provide funding for community events Project reporting and distribution Invite RDBN Board of Directors to community events in their area	Community event guide and application package Connecting Consumers & Producers community event partnerships (8) Event kits (750) Attendees at Connecting Consumers & Producers Community events (750) Invitations to ROBN Board of Directors	Increased consumer awareness about local producers in region Increased consumer knowledge about eating locally produced food year round Increased short-term producer sales Promotion of region's producers Promotion of	Increased knowledge about the benefits of eating locally produced food Increased number of consumers purchasing locally produced food Increased short-term and long-term producer sales Increased number of producers listed in regional directories Increased and strengthened	To have producers who know how to grow and promote their products To create a culture of people who value locally produced food increased agriculture revenue The agriculture sector is supported to grow	
 Agriculture producers 	Connecting Consumers and Producers		community events Increased attendance	relationships with	and prosper in the RDBN	
 ROBN Residents Connecting Consumers & Producers Community Event Partners Regional Image Bank Economic Developers Web Master Facebook 	Collaborate with project partners including: Nechako Valley Food Network Deyond the Market Deyond the	Agriculture brochure (1000) Number of producers listed in directory (100)	by RDBN Board of Oirectors Increase engagement with online community Increase marketing of producers businesses on social media	Increased resident awareness in RDBN's commitment to the agriculture industry Increased social media presence	Increased number of producers Increased agriculture production To have an engaged social media network	
	Facebook					
	Create Facebook page to promote program Promote Facebook page on Community Facebook pages	Likes on page (200) Post three times weekly Share other pages posts on page				



Connecting Consumers & Producers Agriculture Brochure

This project activity involved research, updates, printing, and distribution of the Agriculture Brochure designed by the Regional Economic Development Department in 2014. The intent of the brochure is to provide a resource for consumers that encourages preservation of food as a means to eat local all year

round and provide a directory of local producers inclusive of all communities in the RDBN.

In 2016, research and update of the brochure was done "in house" by RDBN staff. Content was reviewed by Nechako Valley Food Network, Lakes District 4-H Senior Council, and the Smithers Farmers Institute. The brochure was distributed at 10 Connecting Consumers and Producers Community Events throughout the region. The brochure is also available on the project website. Feedback from community groups on the design and relevance of information in the brochure was very positive.



"What an amazing idea. I had no idea so many producers has such a variety of available products and meats from the Bulkley Valley!" Lisa Rees, Village of Granisle 2016



Contact is made with each producer listed in the directory during the design phase of the brochure to ensure accuracy. In 2016 producers were contacted by phone in May with follow-up emails. Producer lists were reviewed for omissions. Any producers not listed were asked to contact the Regional Economic Development Department if they wished to be listed in the directory.

Interest in listing in the directory continues to increase among producers in the region. Requests have been made by five additional producers at end of season for a listing in the 2017 brochure.

See Attachment A: Financials Attachment C: Statistics



Connecting Consumers & Producers Community Events

This project activity involved a funding application process for community groups to host events in their communities that facilitated connecting consumers with the producers. This activity identifies sponsorship monies in 15 areas in the region (8 municipalities and 7 electoral areas). In 2016 a total of 10 applications were received from host partners and events included partnerships between 30 additional organizations. Events included agricultural education, harvest celebrations, and extended farmers' markets.

The community events provide opportunity for "face-to-face" exposure with producers and as a long term outcome they will increase producer's long-term sales. Short-term sales were increased through the products purchased to host the events. There was an increase in community spirit for those participating in the Connecting Producers & Consumers Community Events. By providing opportunities for producers and consumers to meet, the project supported the long-term viability of the local agriculture industry. Promotional items for events were purchased from two local producers; Sweet Nechako Honey provided honey samples and The Sausage Factory provided beef jerky. Spin-offs from this project will support the food producers



and will encourage others to sell their locally produced products.

"There is a growing energy of residents in Vanderhoof not only buying local food, but wanting to learn from producers, be it recipes for the food they are buying, or how to grow it themselves at home. It is a wonderful feeling of sharing and growth for our community"

Michelle Roberge, Bioscape Farm

Community events exposed producers to a large number of consumers. Consumer demand for local food products is on the rise, however, many consumers do not know where to purchase locally produced goods. This project was designed to make initial contacts to be followed by continued consumer purchases.

The challenge in 2016 was with community event participation in multiple areas of the region. Electoral Area 'D' (Fraser Lake Rural), Fort St. James, Electoral Area 'C' (Fort St. James Rural), Telkwa, and Electoral Area 'G' (Houston Rural) did not host events. The Nechako Valley Exhibition was funded to host a Farmers' Market Promotion event but due to challenges securing food producers the event was not funded.

See Attachment A: Financials

Attachment B: Community Events



Connecting Consumers & Producers Social Media

A Facebook Page was added to the project for 2016. The short-term goal of the page was to engage with an online community to achieve 200 likes by September. The page achieved 114 likes to date and engagement with posts continues to improve.



Posts were focused on connecting consumers with producers in the region. They included posts about the following:

- Agricultural event information
- Interesting facts about agriculture in the region
- Promotion of local producers
- Farmers' Market information
- Tips on preserving locally produced food

Producers were contacted by phone/email and asked if they wanted to be featured on the page through promotional posts. Of the 80 producers contacted in July, 24 use Facebook. Interest in providing information for promotional posts was low with 2 businesses indicating they were interested.

All of the Farmers' Markets in the region use Facebook and posts were shared weekly on the Connecting Consumers and Producers page. Agricultural events and workshops shared from other Facebook pages received the most engagement.

Through the winter months the Connecting Consumers and Producers page will continue to share posts of interest and promote our local producers.

See: Attachment C: Statistics





Results of the Connecting Consumers and Producers Project

The Connecting Consumers and Producers project has been an initiative of the Regional Economic Development Department for three years. The project has promoted the regions producers and increased awareness of locally produced food.

There was a decrease in short-term producer sales at community events by \$828 from 2015 but an increase in the total percentage of the community event budgets going to local producers. The number of producers involved in providing food for community events increased from 60 in 2015 to 62 in 2016.

A program evaluation survey was emailed to 48 producers in December. Of the producers asked to participate, 5 responded to the survey. Feedback from producers indicates a need to increase marketing of the program to have more of an impact on their business. Suggestions from producers on Facebook content include weekly farmers' market posts, producer profiles, and more sharing from producer Facebook pages. Low participation in the survey may be due to timing as the survey was sent out during the holiday season. Another contributing factor may be that there are 32 producers that were not contacted because they do not use email.

A lack of engagement by producers continues to be a challenge in the administration of the Connecting Consumers and Producers program. In 2016 staff contacted all producers by phone 2 times and many efforts were made to contact through email. Overall, engagement is growing but it has been difficult to receive participation from the regions producers.

By assisting marketing of small scale agriculture in the region through the Agriculture Brochure, the project increased consumer knowledge about eating locally produced food year round. The three year total for Agriculture Brochures distribution is 2,790.

There were positive supports and feedback for the Connecting Consumers and Producers project in 2016. Community groups hosting events continue to be appreciative and feel the project makes a positive impact on increasing consumer's awareness of purchasing locally produced food. The Agriculture Forum assisted with increasing awareness of the project's benefits to producers. The Facebook page created a following on social media that will further engage producers and make connections with consumers.

The RDBN's commitment to the agriculture sector is evident through the success of the Connecting Consumers & Producers Project. Continued support of the agriculture industry will increase public awareness of the benefits of purchasing locally produced food.

"At the end of any event the staff of Houston Link to Learning always de-brief and talk about what worked and what didn't so we can make improvements. When we sat dawn to talk about this event we could not come up with anything that didn't work!!! It was a fabulous event with more than 300 people ottending on a very cold day. Vendors reported that they did very well and participants sot in the cold to watch and cheer for the entertainment. HLL had so much positive feedback on this event and participants said that they did not realize how many local vendors there were!"

Marian Ells, Houston Link to Learning



Attachment A

Financials

EX	PENSES	
Activity	Budget	Actual Project Costs
Agriculture Brochure	5,110	4,772
Community Events	16,500	8,395
Promotional Items	1,000	1,023
	\$22,610	\$14,190

Connecting Consumers and Producers Community Events

Attachment B

Name of Event	Partners	Area	Description	Attendees	\$ to Producers
BVX-Bulkley Acres Farm	Bulkley Valley Agricultural and Industrial Association* Town of Smithers Interior News, Moose-FM, CIFW-FM BV Cattleman, BV Dairy Association BV 4-H District, Daybreak Farms	Smithers Telkwa Electoral Area A	 An interactive farm area gives children the opportunity to learn about where food comes from Produce and eggs were purchased from local producers and the addition of an orchard and herb garden was made this year 	17,200	\$884
Houston Harvest Festival	Houston Link to Learning District of Houston Northwest Community College ACT Committee, Houston Public Library Houston Farmers Market	Houston Electoral Area G	 A festival to celebrate the end of the season for the Community Garden & Farmers' Market. 21 vendors promoted their products A canning demonstration was done using locally produced food 	300	\$733
Taste the Local Harvest	Lakes District Fall Fair Association Burns Lake Community Garden	Burns Lake Electoral Area B Electoral Area E	 Products were purchased from local producers. Samples of products were provided to attendees at the Lakes District Fall Fair 	250	\$636
Granisle Fall Festival	Village of Granisie Babine Elementary Secondary School Granisle Seniors Association	Granisle Electoral Area G	A free community lunch was provided. Food was purchased from local producers	100	\$517
Harvest Supper	Grassy Plains Hall Society	Electoral Area E	 Harvest dinner celebrating local food and farming. Producers were provided a space to advertise products 	55	\$850
Harvest Market	Burns Lake Chamber of Commerce Lakes District News	Burns Lake Electoral Area B Electoral Area E	 Final market of the season included door prizes using locally produced food packages. Coupons were handed out to attendees for use at the market 	90	\$375
Harvest Celebration and Market	Nechako Valley Food Network Nechako Healthy Community Alliance Farm 2 School District of Vanderhoof Vanderhoof Farmers' Market Association	Vanderhoof Electoral Area F	 A free dinner promoting local food was provided for the community Vendors set up booth to self products Musicians added entertainment 	210	\$1,912
Volunteer Appreciation	Smithers Community Radio Bulkley Valley Concert Association Bulkley Valley Arts Council Bulkley Valley Farmers' Market	Smithers Telkwa Electoral Area A	A local dinner radio podcast was created from the event showcasing local producers A volunteer appreciation dinner was served using locally produced food	30	\$713
Free Lunch at the Community Garden	Fraser Lake Community Garden Fraser Lake Elementary Secondary School Autumn Services, Food Share Program Village of Fraser Lake Community Adult Literacy Program	Fraser Lake Electoral Area D	A free community lunch was provided Food was purchased from local producers	41	\$150
Nechako Valley Exhibition Farmers' Market Promotion – Not Funded	Nechako Valley Exhibition Society Vanderhoof Farmers' Market	Vanderhoof Electoral Area F	A farmers market area was to be set up as part of the Vendor Program at the Nechako Valley Exhibition	6000	\$0
10 Events				24,276	\$6,565

^{*}Host partner in bold



Statistics

Agriculture Resource Purchase (2014)

Short-term outcomes: Increase in the number of resources available to producers

Increase in libraries knowledge of the available agriculture resources Strengthened relationship with local libraries and agricultural community.

Agriculture Resource	e Lending Numbers	
Location	2015	2016
Vanderhoof Public Library	74	93
Houston Public Library	71	74
Telkwa Reading Centre	n/a	n/a
Burns Lake Public Library	121	121
Fraser Lake Public Library	n/a	42
Granisle Public Library	n/a	5
Smithers Public Library	199	35
Fort St. James Public Library	30	37
Total	495	407

Agriculture Brochure

Short-term outcomes: Agriculture brochure created and distributed

Increase in consumer awareness about local producers in region

Increase in consumer knowledge about eating locally produced food year round

Year	Distribution	Producers Listed
2014	920	70
2015	950	82
2016	920	80

Directory Listings	2014	2015	2016
Electoral Area 'A' Smithers Rural	38	37	32
Electoral Area 'B' Burns Lake Rural	4	4	5
Electoral Area 'C' Fort St. James Rural	2	3	3
Electoral Area 'D' Fraser Lake Rural	7	6	6
Electoral Area 'E' Francois/Ootsa Lake Rural	3	6	8
Electoral Area 'F' Vanderhoof Rural	15	24	23
Electoral Area 'G' Houston Rural	1	2	3
Total Producers	70	82	80



Community Events

Short-term outcomes: Increase in short-term producer sales

Promotion of regions producers

Increase in resident awareness of RDBN

Year	Local Food Purchased	Attendance	Participating Producers
2014	\$6,486	1,694	not available
2015	\$7,393	20,182	60
2016	\$6,565	24,276	62

Webpage

Year	Hits on Agriculture Page	Hits on C&P Page
2014	109	25
2015	636	339
2016	442	220

<u>Facebook</u>

Year	Likes	Total Reach	Total Impressions
2016	114	8,476	23,293

Direction (Letter of Support

Cheryl Anderson

From:

Melany Deweerdt

Sent:

January-03-17 8:48 AM

To:

Cheryl Anderson

Cc:

Tom Greenaway

Subject:

Request from Germansen Landing

Good morning Cheryl,

I received a request from the Michaud's in Germansen Landing for a letter of support from the Board to Canada Post for keeping their post office open, and for any signatures to the e-petition. Link to petition is http://www.gopetition.com/petitions/keep-the-post-office-in-germansen-landing-bc-canada.html

Please place the request for a letter of support on the COW agenda for a recommendation, along with a copy of the petition purpose from the link.

Thank-you,

Melany A. de Weerdt

Chief Administrative Officer Regional District of Bulkley-Nechako Phone: (250) 692-3195

www.rdbn.bc.ca





Keep the Post Office in Germansen Landing, BC Canada



#Postal Service (/petition-campaigns/Miscellaneous/)

Target: Canada Post

Region: Canada (/petition-campaigns/Canada/)

We are a very remote community in rural British Columbia. We wish to have our weekly mail delivery continue to our residents, both permanent and seasonal. Our children need it for school, our residents need it for their personal mail as well as their businesses.

It is often, if not always our only choice for parcel delivery, mailing important documents, and all other forms of shipping and mail delivery. We wish all postal services including stamp purchasing, parcel shipments and parcel receiving to remain in Germansen Landing.

Sign the petition

Sponsor

First name	Last name		
Email			
Select your	country or 🔽		
State, county or province			
City or town			
Comment to target			
	0		

Display my name publicly

[?]

Verify (check then click Sign) [?]



We do not feel it is right for this service to discontinue and have some of our residents travel up to 60km to get their mail and/or parcels if we were to lose it.

We, the undersigned, are concerned citizens who urge Canada Post to keep the Post Office open and continue mail and parcel delivery in Germansen Landing, BC.

☑ Sign Petition ☐ Signatures (/petitions/keep-the-postoffice-in-germansen-landing-bc-canada/signatures.html) **f** Comments Share \$ Sponsor (/sigreceipt.php?petid=82714) i Info



Track Your Package Here

[Enter Tracking Numb Status Updates. Use Package Tracer Free!

₽

packagetracer.com

Track Your Package Here

[Enter Tracking Number] Fast Status Updates. Use Package Tracer Free! Go to packagetracer.com



Petition tags: germansen landing (/tag/germansen% 20landing), post office (/tag/post%20office), mail delivery (/tag/mail%20delivery)

GoPetition	Help
Home (/)	Help (FAQ) (/help.php)
News (/news.php)	Privacy (/privacy.php)

Minister of Natural Resources



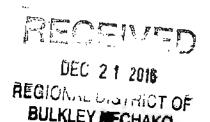
Ministre des Ressources naturelles

Ottawa, Canada K1A 0E4

DEC 1 4 2016

Mr. Bill Miller
Chair
Regional District of Bulkley-Nechako
37 3rd Avenue
P.O. Box 820
Burns Lake, British Columbia VOJ 1E0

Dear Mr. Miller:



My colleague, the Honourable Lawrence MacAulay, Minister of Agriculture and Agri-Food, forwarded to me your correspondence of July 29, 2016, about your request for funding to undergo regional trials and assessment of crops and agricultural lands using mountain pine beetle funding. As Canada's Minister responsible for forests, I am concerned about the spread of this beetle through Canada's boreal forests.

The Government of Canada recognizes that the forest industry is an important economic driver and has fully spent all program funding committed to combatting this beetle. These funds were used to respond directly to this unprecedented insect outbreak by assisting British Columbia with science-based risk assessments, recovering value from beetle-killed trees, reducing post-beetle wildfire threats to public safety and investing in transportation infrastructure and community economic diversification. My Department is continuing to conduct research that contributes to beetle control and spread mitigation efforts by provincial and territorial land managers.

I wish you all the best in seeking funding for your project and I applaud your efforts at enhancing agriculture and economic development in your region.

Yours sincerely,

The Honourable Jim Carr, P.C., M.P.

Canadä

5a

From:

FCM Communiqué <communique@fcm.ca>

Sent:


December 22, 2016 10:36 AM

To:

inquiries

Subject:

CRTC Decision on Broadband Internet



Yesterday, the Canadian Radio-television and Telecommunications Commission (CRTC) Chair Jean-Pierre Blais announced their decision in the <u>Review of Basic Telecommunications Services</u>.

The Review examined what telecommunications services should be deemed essential for Canadians to participate in the digital economy and the CRTC's decision responds directly to FCM's call for universal access to reliable broadband services across Canada. FCM issued this statement in reaction to the decision, which we encourage you to share on social media.

The CRTC's decision lays the groundwork for improved access to high-speed broadband across rural and northern Canada by establishing:

- a new universal service objective so Canadians, in urban areas as well as in rural and remote areas, have access to voice and broadband Internet access services, on both fixed and mobile wireless networks;
- a fixed broadband Internet service criteria for all Canadian households and businesses, with an updated speed target of 50 mbps for downloads and 10 mbps for uploads and an unlimited data option, to better reflect technological advancements and changes in user needs. Fixed broadband Internet access service at these speeds should be available in 90% of Canadian homes and businesses by the end of 2021 and in the remaining 10% within 10-15 years;
- a new application-based funding mechanism for basic broadband access, with \$750 million in funding over the first five years and 10% of funding allocated to satellite-dependent communities in these first five years. The CRTC will initiate follow-up proceedings in early 2017 to examine design considerations for this new funding mechanism.



FCM has long advocated for increased federal involvement in developing the telecommunications infrastructure that is critical to the social and economic vibrancy of rural and northern Canada and has participated in every phase of this consultation, including the public hearing in May 2016. FCM's <u>final submission</u> to the <u>Review</u> called for universal access to affordable and reliable high-speed Internet and highlighted the significant barriers faced in both <u>rural</u> and <u>northern</u> communities.


The CRTC's decision was issued less than a week after Innovation, Science and Economic Development Canada launched the federal government's <u>Connect to Innovate</u> program. First announced in Budget 2016, the new program will increase dedicated funding for high-speed broadband in rural and northern communities by investing \$500 million over five years. Connect to Innovate responds directly to FCM's advocacy by helping to reduce the traditional lag-time in improving broadband service in high-cost areas, while allowing for targeted investments to advance broadband access. FCM will continue to work with the federal government to confirm additional details for this program, including the process for project selection.

Broadband Internet access has become fundamental to modern life, and has the power to transform rural and northern Canada. Unfortunately, the "broadband gap" remains a reality in these rural and northern communities, as some are without broadband coverage while others remain underserved by bandwidth and network capacity that is insufficient to meet user demands. These steps provide a historic opportunity to continue developing a comprehensive, long-term plan for universal access to high-speed broadband. To realize this vision, we believe that all orders of government must work together. FCM is ready to partner with the CRTC and the federal government to turn this bold vision into meaningful action. In particular, we look forward to working with our federal partners to implement the positive changes announced in the decision and in particular on the design and roll-out of the CRTC's new funding mechanism and to ensure broadband services are affordable for all Canadians.

Sincerely,

Clark Somerville FCM President







TRANS CANADA TELLOWHEAD HIGHWAY #16 & BC YELLOWHEAD #5

ADVOCACY UPDATE

Following are some announcements from Provincial / Federal Governments on areas the TCYHA has been advocating on your behalf:

D	From Gov of BC: Pre-construction work has begun between Barriere and Little Fort in preparation for more new passing lanes along Highway 5 near Darfield.
מ	From Gov of BC: Construction is nearing completion on the Vinsulla passing lanes project south of McLure (north of Kamloops). The Vinsulla project includes a 2.2 km northbound passing lane and a commercial vehicle pullout.
D	From Gov of Saskatchewan: An estimated \$52.4 million Highway 16 project east of Saskatoon that will improve safety and support the economy is targeted to open to traffic one year early.
(3)	From Gov of Saskatchewan: New Highway 16 Twinning Project East of Saskatoon near completion.
D	From Gov of Canada Senate: Senator Black welcomes opportunity to discuss the role that Trans Canada Yellowhead Highway #16 can play in the Senate's "Tear Down These Walls" initiative.
D	From Gov of Alberta: Alberta Government confirms it would cover its share of the cost of upgrading Yellowhead Trail in Edmonton.
D	From Gov of Manitoba: Completion of paving 34 kms of passing lanes west of Neepawa.
Ø	From Gov of BC: Free, public Wi-Fi will soon be installed at the Highway 16 Mt. Terry Fox rest area six kilometres east of Tete Jaune.
D	From Gov of Alberta: Studies have been approved to look at construction of a pass-holder's lane at Jasper Gate.
D	From Gov of Alberta: Completed a functional planning study for twinning from Hinton to Jasper National Park boundary.
D	From Gov of Manitoba: MIT confirms that renewing #16 through Neepawa remains one of MIT's priorities in the area.

By leveraging this collective voice, known as the TCYHA, we continue to influence Federal & Provincial governments to bring about needed highway infrastructure improvements.






BOX 128, GRANISLE, B.C. VOJ 1W0



TELEPHONE (250) 697-2248 FAX (250) 697-2306

December 20, 2016

Regional District of Bulkley-Nechako 37 3rd Avenue PO Box 820 Burns Lake, BC VOJ 1EO





At its Regular Meeting of Council held December 21, 2016, Mayor and Council for the Village of Granisle unanimously endorsed the following resolution:

Motion #2016/226 RDBN Public Transit Para-Transit Service Moved by Councillor Tom Liversidge, Seconded by Councillor Zarna A. Dilley That Council for the Village of Granisle supports the adoption of "Regional District of Bulkley-Nechako Regional Public Transit and Para-Transit (Highway 16) Service Establishment Bylaw No. 1790, 2016"

CARRIED UNANIMOUSLY

Lorna Burkett, Administrative Assistant

Certified a true copy of Motion #2016/226

orna Burkett, Administrative Assistant





ADMINISTRATIVE SERVICES
LEGISLATIVE SERVICES DIVISION
1100 Patricia Blvd. | Prince George, BC, Canada V2L 3V9

p: 250.561.7600 | www.princegeorge.ca

December 20, 2016

Transmitted by Email: kathleen.soltis@princegeorge.ca

Kathleen Soltis, City Manager City of Prince George

At the City of Prince George regular Council meeting held December 19, 2016, Council gave consideration to the report dated December 12, 2016 from Mayor Lyn Hall requesting Council's approval to include financial support of the proposed Highway 16 Inter-Community Transit Service in the 2017 Operating Budget. The following is a certified copy of the section of minutes pertaining to this item:

Regular Council Minutes - December 19, 2016

Agenda Item F.1 | Highway 16 Inter-Community Transit

COUNCIL RESOLUTION:

Moved by Councillor Krause, seconded by Councillor Everitt, that the City of Prince George CONTRIBUTES up to \$50,000 in 2017 as its share of the proposed Highway 16 Inter-Community Transit Service.

Carried Unanimously

The undersigned hereby certifies the above resolution to be a true and correct copy of the resolution passed by the Council of the City of Prince George on December 19, 2016.

Sincerely,

Maureen Connelly

Deputy Corporate Officer

cc: Kris Dalio, Director of Finance

November 24, 2016

Mr. Bill Miller, Chair Regional District of Bulkley Nechako

Via email

Dear Chair Miller and board members:

RE: Smithers Support for Highway 16 Inter-community Transit Plan

The Town of Smithers is supportive of the Highway 16 Inter-community regional transit system under consideration and expresses appreciation to the Regional District of Bulkley Nechako for their leadership in assuming responsibility for a transit committee to assist this project.

The Town of Smithers Council has committed to an annual financial contribution towards this effort with the resolution as follows:

Council supports Option 2B of the BC Transit Highway 16 Inter-Community Transit Service Options from Burns Lake to Smithers up to a maximum of amount of \$24,660.

We look forward to the implementation of this service.

Sincerely,

Anne Yanciw

Chief Administrative Officer



RECEIVE

DEC 0 2 2016
REGIONAL DISTRICT OF
BULKLEY NECHAKO

02/12/2016

To whom it may concern:

Re: Northern BC Transit Initiative Funding Approval

Please accept this resolution, carried unanimously at the December 1, 2016 meeting of Council, as proof of Council's conditional support for the Northern BC Transit Initiative:

THAT the Village of Burns Lake commit to a maximum contribution of \$12,500 to the Northern BC Transit Initiative year over year ongoing, on the condition that:

- The downtown portion of the bus path be rerouted to Government and Gilgan Drive;
- a joint bus stop and train shelter be installed on Gilgan Drive; and
- That the Project Coordinator position be funded by the Provincial Government for a minimum of two years.

Should you require any further information in regards to this resolution, please contact me at chart@burnslake.ca or by phone at 250-692-7587.

Sincerely,

Cameron Hart

City Clerk - Village of Burns Lake



Cheryl Anderson

From:

Melany Deweerdt

Sent:

December-21-16 3:43 PM

To:

Cheryl Anderson

Subject:

FW: Regional Transit Funding

Another one for the transit agenda, thx

Melany A. de Weerdt

Chief Administrative Officer Regional District of Bulkley-Nechako Phone: (250) 692-3195

www.rdbn.bc.ca



From: Jim Martin [mailto:jmartin@rdffg.bc.ca]

Sent: December 19, 2016 1:08 PM

To: Melany Deweerdt < Melany. Deweerdt@rdbn.bc.ca>

Subject: Regional Transit Funding

Hi Melany,

A heads up that there will be a Community Grant-in-Aid for \$1,000 from Lara Beckett's Electoral Area. Check will be in the mail!

Do you have any sense about how the contributions will play out in the sense if the system is not operational for a full 12 months? le. prorated rate for subsequent years.

Merry Christmas and all the best over the holidays!

Jim

Jim Martin Chief Administrative Officer Regional District of Fraser-Fort George 155 George Street Prince George, BC

Phone: 250.960.4410 Email: <u>imartin@rdffg.bc.ca</u> Web: <u>www.rdffg.bc.ca</u>





Cheryl Anderson

Subject:

FW: Smithers-Moricetown Transit Service Update

From: "Boyd, Matthew" < Matthew Boyd@BCTransit.Com>

Date: December 9, 2016 at 11:12:06 AM PST

To: Leslie Ford < !ford@smithers.ca, Anne Yanciw ayanciw@smithers.ca, Lucy Gagnon

<lucy.gagnon@moricetown.ca>, Diane Mattson diane.mattson@kyahwes.ca, "'Norma Stumborg'

(ecdev@mbed.ca)" <ecdev@mbed.ca>

Cc: "Fudge, Chris" < Chris Fudge@BCTransit.Com Subject: Smithers-Moricetown Transit Service Update

Hello all,

Please see below the final draft schedule for the Smithers-Moricetown transit service. If you have any questions or comments, please let us know by Tuesday, December 13th. Note that there will be other opportunities to refine the schedules in 2017, therefore we will be monitoring the service closely post-implementation and make adjustments as required.

	wonuay !	to Friday		
To Moricetown		To Smitt	To Smithers	
Smithers	Moricetown	Moricetown	Smithers	
7:30	8:02	8:05	8:37	
5:30	6:02	6:05	6:37	
	Satu	rday		
9:23	9:55	9:55	10:27	
3:13	3:45	3:45	4:17	

With regards to bus stops, for implementation on January 23rd we will not be introducing any new official bus stops (poles and signs) on the route beyond what already exists. However, customers are able to "flag the bus" down along the route so long as it operationally safe to do so. This policy already exists for the Smithers Transit system and the info that is included in the Riders' Guide is below. The plan for the New Year is to work with the local partners to identify possible locations for new physical bus stops along this route (as discussed at last week's meeting). Once identified, we will make the necessary arrangements to make them official.



Flagging the Bus

Some rural community systems do not have physical bus stops. In these communities, customers "wave" a bus down on designated roads.

When you want to flag the bus, find a safe location along the route and wave at the bus. A safe location is one where visibility is good and where the bus can easily pull off the road, such as a driveway.

The driver may not be able to safely stop for you if the posted speed limit exceeds 60 km/hr.

Finally, we are continuing to work with the Hazeltons' Transit system to make the necessary fare adjustments for customers in Moricetown to ensure that they are always paying the same rate. We will keep this group updated on progress.

Thanks again to everyone for all your efforts to get this service up and running. Please let us know if you have any questions or comments.

Thanks, Matt

Matthew D. Boyd MCIP, RPP Senior Planner – Regional Work Lead BC Transit matthew_boyd@BCTransit.com | 250.995.5677 | c: 250.516.4142

The information in this Email is confidential and may be legally privileged, it is intended solely for the named recipient. Access to this Email by anyone else is unauthorized. If you are not the intended recipient or the employee or agent responsible for delivering the message to the recipient named, please note that any use, disclosure, copying, distribution of this Email or any action taken or omitted to be taken in reliance on it is prohibited. If you are not the intended recipient, please inform us by returning a copy of the Email with the subject line marked "wrong address" and then deleting the Email, and any attachments and any copies of it.

62

RECT

geraldine.craven

To:

JAN 04 2017

From: Ravi Saxena <rvsaxena7@gmail.com> BU
Sent: January 3, 2017 6:07 PM

mailbox@cariboord.bc.ca; admin@dawsoncreek.ca; lackerman@fortstjohn.ca;

cityclerk@city.pg.bc.ca; cityhall@princerupert.ca; cityhall@quesnel.ca;

cityhall@terrace.ca; cbouchard@williamslake.ca; district@dist100milehouse.bc.ca; d-

chet@gochetwynd.com; district@fortstjames.ca; doh@houston.ca;

district@hudsonshope.ca; districtofkitimat@kitimat.ca; info@district.mackenzie.bc.ca; info@portedward.ca; info@districtofstewart.com; feedback@districtoftaylor.com;

tradmin@dtr.ca; info@district.vanderhoof.ca; wells@goldcity.net;

harry.nyce@gitwinksihlkw.ca; justask@northernrockies.ca; inquiries; district@rdffg.bc.ca;

info@rdks.bc.ca; prrd.dc@prrd.bc.ca; info@sqcrd.bc.ca; general@smithers.ca; village@burnslake.ca; village@fraserlake.ca; general@villageofgranisle.ca;

in fo@hazelton.ca; vom@mhtv.ca; mcbride@mcbride.ca; deputy@portclements.ca;

shaggerty@poucecoupe.ca; office@queencharlotte.ca; info@telkwa.com;

info@newhazelton.ca; village@valemount.ca; Ravi Saxena

Subject: The Unsung Heroes of Northern BC

Attachments: Unsung-Heroes-Poster (1).jpg; Invitation.pptx

Good Evening Everyone,

Hope you all have a Great Christmas & Happy New Year 2017.

Just to update:

- 1. Nominations for "The Unsung Heroes of Northern BC", have been extended until Friday 14th January 2017.
- 2. Very excited about that Mayor Lyn Hall is going to be the Guest of bonor and also going to MC of the event.
- 3. The judges of our unsung heroes will be recognized from the nominees are: Bobby Deepak, Councillor Terri McConnachie, Charles Scott, Scott McWalter, Councillor Garth Frizzell, Mayor Bob Simpson, Lisa Redpath, Ken Solonas, Mayor Gerry Thiessen.
- 4. I BIG request to everyone please encourage including yourself, friends, relatives, people in your community from all over Northern BC to do online nomination and become an inspiration to others and our younger generation. The Unsung Heroes can be in any areas include forestry, sports, education, business, medical, engineering, mankind, art, culture, army, RCMP, fighting with the illness and come back strongly, thinking out of box etc, and any age group, there are no rules. ONLY who have made a difference in the communities and have made Northern BC proud. Please, don't miss the opportunity.
- 5. I do hope that you will be able to confirm your attendance by January 14, 2017 to this invitation and make this event grand and successful.
- 6. The ceremony will be at the Coast Inn Of the North in Prince George BC, on February 4, 2017, and will include a Dinner Buffet, Classic instrumentation music. Tickets are \$75.00.
- 7. Please do not hesitate to contact me at 250-981-3107 or email me at <u>ravi.saxena@draako.com</u> with any questions. In the meantime, please visit our website at: theunsungheroes.ca for more information.

OF NORTHERN BC

Inspirational Stories
OF REAL LIFE HEROES

hitogerozziesy at K.G. Gauthier

SATURDAY FEBRUARY 4TH 2017

5:30 PM AT THE COAST INN OF THE NORTH DINNER BUFFET I TICKETS \$75

The Unsung Heroes of Northern BC event is about regular citizens who have accomplished something extraordinary. Heroes of Northern BC, who live for others and do something inspirational, bold, and unselfish. These are the citizens who have made a difference in their communities and have made Northern BC proud. The Unsung Heroes of Northern BC will showcase all the remarkable contributions and the journeys of extraordinary people as they help society improve and they themselves become an inspiration to others. Our Goal is to find real life heroes and encourage others to follow in their footsteps. It gives us a medium to honour individuals of the North and display appreciation & recognition to them for their inspirational work and wholehearted kindness.

GELEBRATE AN UNSUNG HEROL

Do you know an Unsung Hero? New is your chance to nominate them! Our independent judges will review and verify every nomination. Nominate an Unsung Hero at theunsung heroes.ca

Nominations open November 15th 2016 Nominations close December 31* 2016

Nominate a hero online at theunsungheroes.ca

FOR MORE INFORMATION OR TO PURCHASE TICKETS CONTACT RAVI SAXENA 250.981.3107

PROUDLY SPONSORED BY
















Dear,

Subject: Invitation - The Unsung Heroes of Northern BC.

It is my great pleasure to invite you for our upcoming event -The Unsung Heroes of Northern BC.

The Unsung Heroes of Northern BC event is about regular citizens who have accomplished something extraordinory. Heroes of Northern BC, who live for others and do something inspirational, bold, and unselfish. These are citizens who have made a difference in our communities and have made Northern BC praud. The Unsung Heroes event will showcase all the remarkable contributions and the journeys of extraordinary people as they help society imprave & they themselves become an inspiration to others.

The goal is to find real life heroes and encourage others to follow in their footsteps. It gives us a medium to honour individuals of the North and display appreciation & recognition on them for their inspirational work and wholehearted kindness. The appreciation and recognition is also intended to encourage community awareness and to instill in others the responsibility of working towards a more inclusive, compassionate and prosperous society.

Nominations for Heroes will opened fram November 15th 2016 and will close January 14th 2017 and all those nominated will be reviewed by our panel of 9 Judges who individually reside throughout Northern BC. The process will culminate in an appreciation and recognition ceremony on February 4, 2017, to which you are cordially invited.

I do hope that you will be able to confirm your attendance by January 14, 2017 to this invitation and moke this event grand and successful.

The ceremony will be of the Coast Inn Of the North in Prince George, BC, on February 4, 2017, and will include a Dinner Buffet. Tickets are \$75.00.

Please do not hesitate to contact me at <u>250-981-3107</u> or email me at <u>ravi.saxena@draako.com</u> with any questions. In the meantime, please visit our website at <u>theunsungheroes.ca</u> for more information. I look forward to your respanse.

Sincerely, Ravi Saxena DRAAKO Event Management Ltd